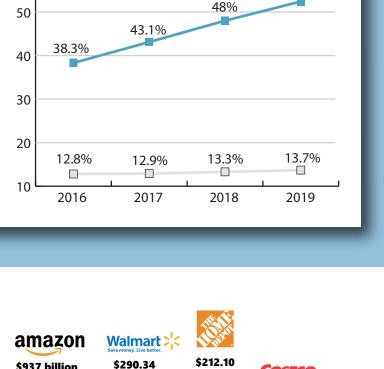


U.S. walmart 4.4% 52.4%



billion

billion

── Worldwide

60

\$937 billion

80

40

26%



TARGET

\$36.49

billion

\$19.93

billion

\$18.42

billion

amazon

72% of U.S. households

within 20 miles

of an Amazon DC

GAP

\$8.44

macys

\$6.63 billion

Revenue

Net Income

W

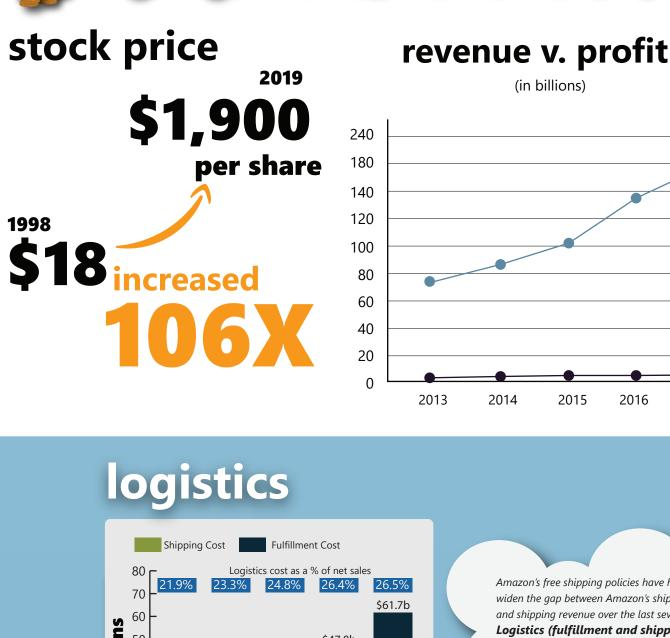
\$48.01

billion

CVS

\$67.93

billion



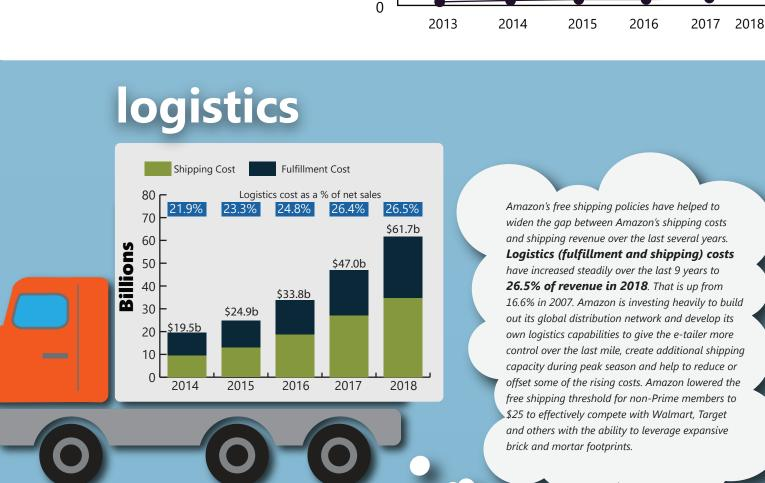
COSTCO

\$108.76

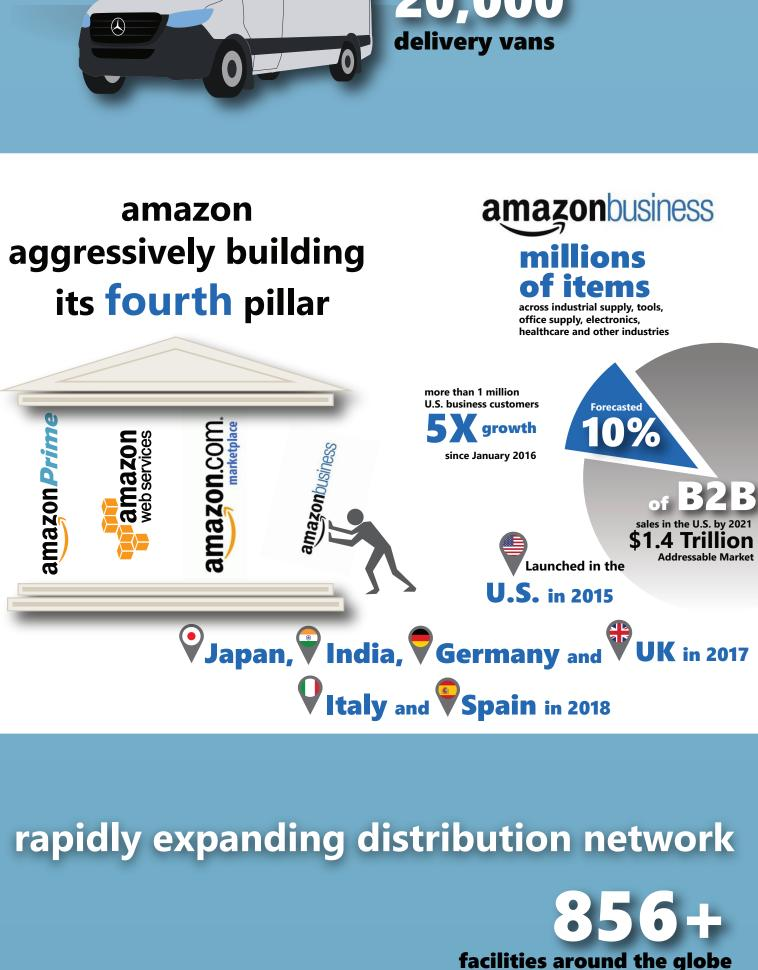
billion

\$86.43

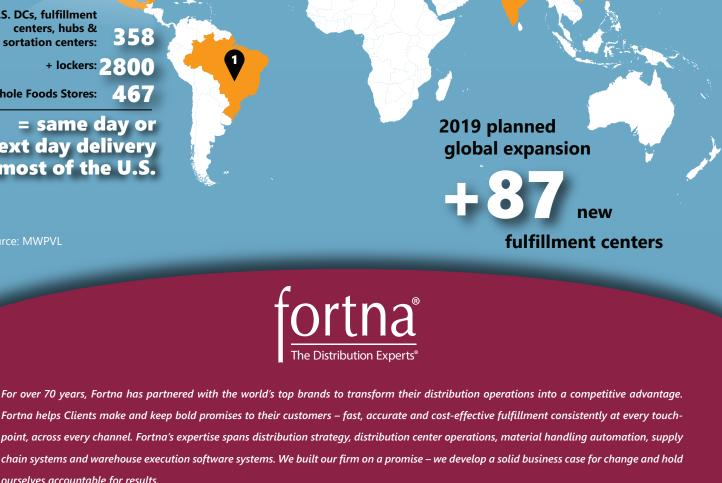
billion











800-367-8621

Bloomberg, Business Insider, Wall Street Journal, eCommerce Times, Reuters, CNBC, MWPVL For a full list of resources, please contact info@fortna.com Based on data available as of May 2019

U.S. DCs, fulfillment centers, hubs & sortation centers:

+ Whole Foods Stores:

+ lockers: 2800

= same day or

next day delivery

ourselves accountable for results.

Sources Include: Fortune, Recode, Statista, Seeking Alpha,

All trademarks and designs represented here are property of their respective owners. Fortna does not claim any rights over said marks

to most of the U.S.

info@fortna.com www.fortna.com © Fortna